Wireless Sensor Network Data Acquisition Platform

ZHI-JUN YANG^{1,2}, YANG-YANG DING¹, HONG-WEI DING¹ and YANG SU¹

 ¹School of Information Science and Engineering, Yunnan University, Kunming, 650091, China.
 ²The Academy for Educational Science Research, Educational Department of Yunnan Province, Kunming , 650223, CHINA
 <u>137914393@qq.com</u>; <u>18213977051@163.com</u>; <u>2402600114@qq.com</u>

Abstract: - In this paper, we takes temperature and humidity as the research object, and builds a wireless sensor network data acquisition platform by combining the Internet of things and the WeChat public platform. The platform uses DHT11 temperature and humidity sensors and CC2538 sensor nodes to obtain the relevant data, through the server and database for data access. The combination with WeChat public platform not only allows us to view the temperature and humidity in the WeChat public, but also allows us to understand the environmental changes of the relevant detection area more conveniently and quickly. The effectiveness of the platform is also demonstrated by the collection of temperature and humidity data.

Key-Words: - Wireless sensor network; TinyOS; WeChat public platform

1 Introduction

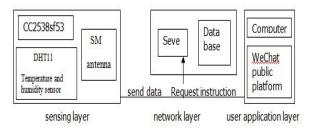
With the continuous improvement of living standards, people pay more attention to their own living environment. Temperature and humidity are two of the more sensitive parameters of human environment. We can use the wireless sensor network to get environmental parameters to serve people. The front end of a wireless sensor network is a network communication system consisting of sensors and their nodes that can perceive and acquire external world data. It can not only a variety of real-time monitoring, sensing and collecting in the regional distribution of monitoring data, but also to the Internet through wired or wireless mode to connect and transmit the data to the observer. So as to further analysis and use of the collected information.

As shown in Figure 1, a typical wireless sensor network structure consists of sensor nodes, sink nodes and management nodes. When a large number of sensor nodes are randomly located within or near the monitoring area, each node constructs the network through self-organization. The sensor node will monitor the monitoring object and periodically transmit the monitoring data according to the unique routing protocol through the other sensor nodes. In the transmission process, the original monitoring data may be processed by multiple nodes and then routed to the sink node. Finally, it arrives at the management node via the Internet or satellite transmission. Users can effectively configure and manage the sensor network by managing nodes, publish monitoring tasks and collect monitoring data.

This paper develops a data acquisition platform based on cc2538 wireless sensor network. The platform using the Internet of things technology to monitor the temperature and humidity. At the same time it can be free from time and geographical constraints, users can quickly understand the monitoring site temperature and humidity changes and respond in a timely manner.

2 System Overall Design

The whole system consists of the sensing layer, the network layer and the user application layer. The sensing layer is mainly CC2538cb sensor nodes and DHT11 temperature and humidity sensors and other sensing devices, used to obtain the monitoring area of the relevant monitoring information, and through the access device and other devices in the Internet solid resource sharing. The network layer mainly sends the information obtained by the sensing layer to the Internet. Through the establishment of the networking platform in the network information resources integration can become a i nteroperability of intelligent network, the establishment of an efficient, reliable and credible infrastructure platform for large-scale monitoring and management. Through the central computer platform, the sensor network to obtain a variety of monitoring information for real-time management and control, and for the upper application to provide a good user interface. The main function of the user application layer is to build a practical application for monitoring, where the use of WeChat public platform to achieve real-time monitoring, early warning and other functions. The system structure is shown in Fig. 1.





The working process of the system is as follows: firstly, the data of temperature and humidity in the environment are collected by DHT11 temperature and humidity sensor, and the temperature and humidity data obtained from the node's SM antenna module is sent to the nearest sink node. And then the aggregation node after the reunification of the data will be sent and stored in the database for the WeChat public platform for data calls. Finally, when the user in the WeChat public platform to send a request, the server will send the current data in the database to the WeChat public number, so that users can get the latest temperature and humidity data.

3 Hardware Component

There are a lot of wireless sensor network related to the hardware, the hardware part of the system adopts CC2538 as ordinary sensor nodes and sink node to form a wireless sensor network, through the node's SMA antenna data sent to the server side. The main difference between common sensor nodes and sink nodes is whether serial communication can be carried out. CC2538 node RAM reached 32k, so the use of the process do not have to worry about the problem of insufficient RAM. Besides CC2538 node prices to be relatively cheap, more suitable for beginners to use. CC2538 node physical map shown in Fig. 2.





The IO port is reserved in the design of the node, as shown in Figure 3, which is indicated as 1, from left to right: VDD • PA2 • PA3 • PA4 • PA5 • PA6 • PA7 • PD0 • PD1 • GND. Reserved IO port can be programmed according to the need to develop functions, such as UART, SPI, I2C, SSI, ADC, input, output, etc., high flexibility. Therefore, we can use the reserved IO port to complete the required sensor access. Cc2538 main chip circuit shown in Fig. 3.

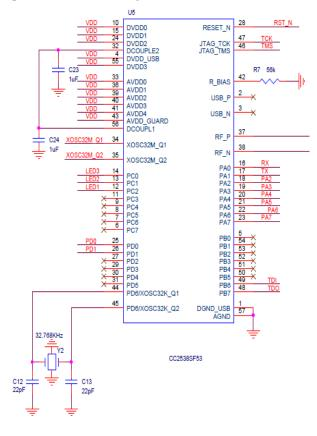


Fig. 3 The node design does not directly use 2538 USB function instead of using the PL2030 USB

conversion chip, mainly because of 2030 for the Linux/Ubuntu virtual machine, Android is a free drive, we can use it more simple and fast. The circuit shown in Fig. 4.

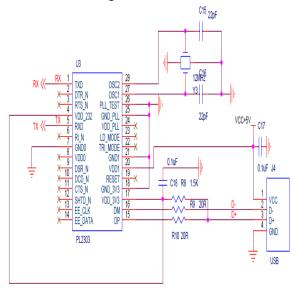


Fig. 4

The system through the DHT11 temperature and humidity sensor to collect environmental data. DHT11 digital temperature and humidity sensor is a composite sensor, including the calibration of digital signal output temperature and humidity. Using the digital module acquisition technology and temperature and humidity sensing technology to ensure product reliability and long-term stability. Its core is a resistive moisture element and an NTC temperature measuring element. DHT11 sensors are calibrated in extremely accurate humidity calibrators and the calibration coefficients are stored in OTP memory in the form of a program. These calibration coefficients are called internally during the processing of the detection signal. Using single-wire serial interface, easy to system integration. In addition, DHT11 has been widely used because of its small size, consumption low power and convenient connection between 4 pins.

4 Software Part

4.1TinyOS Operating System

TinyOS is the mainstream operating system in wireless sensor networks. It is an open source operating system developed by University of California at Berkeley, designed for embedded wireless sensor networks. TinyOS is based on the event-driven mechanism, with less code, low energy consumption, high concurrency, fast response and so on, can better meet the specific application. And NesC programming language is used to support component programming. Taking into account the general characteristics of wireless sensor nodes: simplified hardware architecture, low storage capacity, CPU performance and battery power. Making the TinyOS operating system very suitable for wireless sensor networks.

TinyOS is a component-based programming architecture which is widely used in embedded operating system, and its components are an abstraction of hardware and software functionality. The whole system consists of components, through the components to improve software compatibility. The system itself provides a set of components for user invocation, which can be divided into underlying hardware abstraction components and upper software components (including main components and application components) from bottom to top, as shown in Fig. 5.

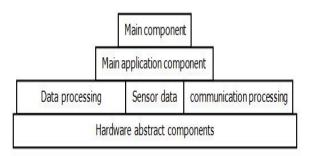


Fig. 5

The underlying hardware abstraction component maps the physical hardware to the TinyOS component module and is responsible for reporting events to the upper layer. The intermediate hardware components simulate the advanced hardware behavior, which is responsible for parsing the data and passing the data parameters. The upper software components mainly implement component control, routing and data transmission, protocol analysis, etc., the upper component to the underlying components issued a command.

4.1.1 Energy efficiency

The TinyOS operating system uses three mechanisms to manage and control the energy state. The first is the energy control of the node controller. The software triggers the register dirty flag to change after TinyOS receives the message notification, then sets a low power mode to enter the low power state; The first is the energy control of the node controller. When TinyOS receives the message notification, the software triggers the register dirty flag to change, then sets a low power mode to enter the low power state; The next is the energy of the RF interface Control. TinyOS in the active message communication components and the underlying hardware control components, provide the RF module power supply interface. the active message communication component through the SplitControl interface for the upper application components to provide control RF module power supply command, call the stop command to stop the device . Into the low power mode; Finally, the use of timed sleep mechanism, to achieve the purpose of energy saving. TinyOS timer components can provide regular sleep services, and can make most of the processor work in very low frequency, very low power consumption Node mode.

4.1.2 NesC language

NesC is an extension of C, which is based on structured concepts and execution models that embody TinyOS. TinyOS was originally written in C language and assembly language, but further research found that C language can not effectively and easily support the application of sensor networks and operating system development. The researchers then are extended on the basis of C language, the modularization and execution model based on e vent driven integrated, developed to support modular programming nesC language(C language for network embedded systems). TinyOS and TinyOS-based applications are written in nesC.

The main features of the NesC language are as follows:

(1) Ctructures and entities are separated from each other;

(2) Components can use or provide interfaces;

(3) For the same interface of the same component, the interface has two directions;

(4) Components are statically connected through interfaces;

(5) The NesC compiler can automatically mark the potential data competition caused by preemptive interrupts.

4.2 Send and receive data between nodes 4.2.1 Send the data

The data transmitting and receiving between the common node and the sink node are mainly through SM antenna. In the node programming process used six components, respectively, MainC components, timing components TimerMillliC, control the sending of AMSendC components, control the receiving AMReceiverC components and LedsC components.

Sensor through the cc2538 reserved IO port access, select the temperature and humidity sensor DHT11 to measure the temperature and humidity in the environment, connect the DHT11's 3 (1 floating) pins to the IO port according to the corresponding relationship.

Because TinyOS can directly use the C file, so the driver here by the C language.In the compilation process, we need to add DHT11 driver to the TinyOS compiler environment. First the driver the tinvos-maincopy to release tinyos 2 1 2 \setminus tos \setminus chips \setminus cc2538 directory, the driver contains DHT11.c and DHT11.h files. And then modify the tinyt-mainrelease tinyos 2 1 2 \setminus tos \setminus platforms cc2538cb .platform (Ctrl + h c an show hidden files) file, increase the path% T / chips / cc2538 / DHT11. Finally, modify the cc2538cb.rules file under tinyos-main-release tinyos $2 \ 1 \ 2 \$ support \ make \ cc2538cb and add EXTRA MODULES + = (CHIP DIR) / DHT11 / DHT11.c after EXTRA MODULES + = After compiling, programming, we can read DHT11 data.

4.2.2 Receive the data

Through the receive interface to achieve data reception, receive interface to provide basic information to receive and forward information function, the entire process achieved by the ActiveMessageC components. In this way, we can complete the transmission of information to the sink node, the sink node is directly connected with a computer, using the serial port to read the information of the software you can see to the sensor node data acquisition.

4.3 Server and Database

The temperature and humidity data collected by the sensor are stored in the database through the server, so the stability, practicability and convenience of the server and the database are very important. The system uses the MySQL database and the Baidu cloud server, the server and the database through the GET request way to transmit the sensor to send the data. In the Baidu cloud server to build a server environment, install the MySQL database, through the preparation of the code can communicate with the mobile client. The data collected from the sensor nodes are observed on the computer as shown in Fig. 6. UDP - IP recy: len: 21 (21, 21) srcport: 10210 dstport: 10210 rx cksum: 0xc11a my cksum: 0xc11a TestLinkLocalC: recy from: fe80::212:6d4c:4f00:2 humidity: 14%RH temperature: 21°C TestLinkLocalC: reply segno: 15 IPProtocolsP: Sending IPv6 Packet source: fe80::212:6d4c:4f00:1 dest: ff02::1 IPNeighborDiscovery: Converting to 15.4 addresses source: IEEE154 ADDR EXT: 0:12:6d:4c:4f: 0: 0: 1 dest: IEEE154 ADDR SHORT: 0xffff fragment length: 78 offset: 61 fragment length: 0 offset: 61 sendDone: was not delivered! (0 tries) UDP - IP recy: len: 21 (21, 21) srcport: 10210 dstport: 10210 rx cksum: 0xc01a my cksum: 0xc01a TestLinkLocalC: recy from: fe80::212:6d4c:4f00:2 humidity: 14%RH temperature: 21°C TestLinkLocalC: reply segno: 16

Fig. 6

4.4 WeChat Public Platform

The use of WeChat's public platform to the sensor data collected real-time monitoring.Because compared with the computer, WeChat public account is more suitable for simple and easy to observe the various data collected by the sensor, in addition to the cost of the development of the WeChat public number, easy to use.

Users in the network environment landing WeChat. concerned personal about the corresponding WeChat public number can enter the system.WeChat public numbers need to be bound to the server, the request can be sent to respond. After binding, WeChat public number to send a request to the server, the server according to the instructions to read the corresponding data in the database provided to the WeChat public number, you can view the corresponding environmental data at the WeChat side. Send and receive schematic diagram shown in Fig. 7.

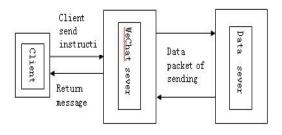


Fig. 7

5 Concluding

The environmental data acquisition platform in this paper makes full use of the flexibility and scalability of wireless sensor to designs the platform. The effectiveness of the platform is also demonstrated by the collection of temperature and humidity data. The introduction of TinyOS operating system greatly simplifies the hardware platform construction and development difficulties. The combination of the Internet of things and the WeChat public platform allows us to get rid of computers without time and geographical constraints, and easier to understand the changes in the environment. At the same time, it has simple operation, high efficiency and can share monitoring data externally. However, there are still some deficiencies in the design. There is also a need to extend the different types of sensors for full monitoring. For the problem of delay in data acquisition and transmission, the next step will be to improve the issue by adding a new transceiver mechanism.

Acknowledgements

This work was supported by the National Natural Science Foundation of China under Grant Nos.61461054 and 61461053.

Reference

[1] Zhi Jun Yang, Hong Wei Ding, Zheng Guan ,L.Z.Zhu, A New Transportation Control System Based On Priority Differentiated Polling Strategy, Proceedings of 2015 World Conference on Control, Electronics and Electrical Engineering, vol.116,38-44, (2015).

[2] Zhi Jun Yang, Hong Wei Ding, Characteristics of a Two-Class Polling System Model, Tsinghua Scienc and Technology, vol.19,no.5,516-520,(2014).

[3] Zhi Jun Yang, Hong Wei Ding, C L Chen, Research on E(x) Characteristics of Two-Class Polling System of Exhaustive-Gated Service, Acta Electronica Sinica, no.4,775-778,(2014)

[4] TIAN Aijun, WANG. Deming Design of universal signal acquisition system in wireless sensor network[J]. Modern Electronics Technique,2017,40(2)

[5] LI Song-tao, YIN Qing-shuang. Design and Implementation of Mobile Environmental Monitoring System Based on Android and ZigBee [J]. Computer Technology and Development.2017.(3).

[6] XU Jiang-chun, YUE Qiu-yan, REN Xiangyang. Greenhouse Environment Detection System Based on the Virtual Instrument and WeChat Public Platform[J].Journal of Anhui Agri,2016,44(4)

[7] XU Zi-jing. Design of Zigbee Low Power Greenhouse Monitoring System Based on Solar-Power[J]. Automation technology and Application,2017,36(2).

[8] GAO Renzhi, SHANG Lihui, TU Xuan. Environment Monitoring System Software Development Based on Android[J]Electronic Science and Technology,2017,30(1).

[9] Liu Chengtao, Wang Zhen. Intelligence environment monitoring system based on WeChat public platform Foreign Electronic Measurement Technologh,2017,36(2).

[10] Liu Lian, Zhou Fengxing. Design and Implementation of Environment Monitoring System at Smart Home Based on APP,2014,22(7).
[11] WANG Hua-bin, LUO Zhong-liang. Design of Data Acquisition and Monitoring System Based

on Zigbee,2011,(8). [12] GAO Junfeng, WANG Fangyi, YIN Xiangyu. Design and Implementation of Environmental Information Acquisition Systemfor Campus,2014,4(11).